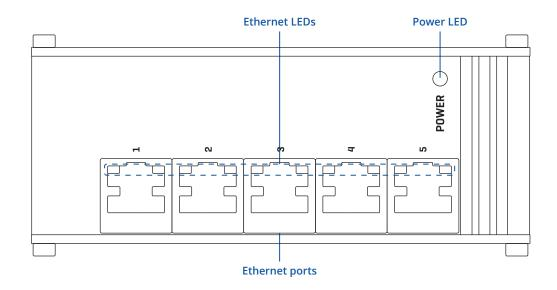




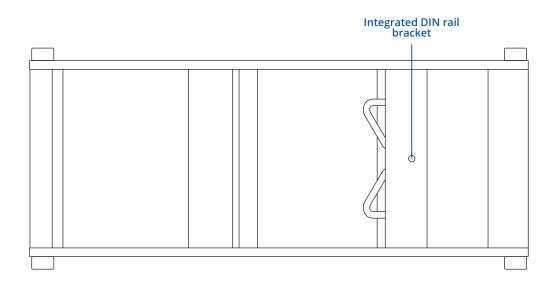


HARDWARE

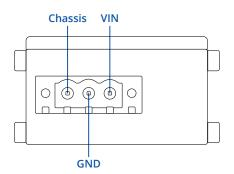
FRONT VIEW



BACK VIEW



POWER SOCKET PINOUT



RJ45 LED MEANING

Orange LED on: link established 10/100 Mbps Orange LED blinking: active connection





FEATURES

ETHERNET

Ethernet	5 x ETH ports, 10/100 Mbps, supports auto MDI/MDIX crossover		
IEEE 802.3 series standards	802.3i, 802.3u, 802.3ab, 802.3x, 802.3az		
PERFORMANCE SPECIFICA	TIONS		
Bandwidth (Non-blocking)	10 Gbps		
Packer buffer	128 KB		
MAC address table size	2K entries		
Jumbo frame support	9216 bytes		
POWER			
Connector	3-pin industrial DC power socket		
Input voltage range	7 – 57 VDC, overvoltage protection: 60 Vmax, reverse polarity protection: 80 Vmax, surge protection: min 64.4V/max 71.2V breakdown voltage, 93.6V maximum reverse voltage @4.3A maximum reverse surge current		
Power consumption	Idle: 1 W / Max: 1.5 W		
PHYSICAL INTERFACES			
Ethernet	5 x RJ45 ports, 10/100 Mbps		
Status LEDs	1 x Power LED, 10 x ETH status LEDs		
Power	1 x 3-pin industrial DC power socket		
Grounding	Grounding terminal on power connector		
PHYSICAL SPECIFICATION			
Casing material	Anodized aluminum housing and panels		

Casing material	Anodized aluminum nousing and panels	
Dimensions (W x H x D)	113 x 28 x 50 mm	
Weight	142 g	
Mounting options	Integrated DIN rail bracket	

OPERATING ENVIRONMENT

Operating temperature	-40 °C to 75 °C
Operating humidity	10% to 90% non-condensing
Ingress Protection Rating	IP30



STANDARD PACKAGE*

- TSF010
- 3-pin power connector
- QSG (Quick Start Guide)
- Packaging box



* Standard package contents may differ based on standard order codes.

CLASSIFICATION CODES

HS Code: 851762 HTS: 8517.62.00

For more information on all available packaging options - please contact us directly.

AVAILABLE VERSIONS

HARDWARE VERSION	SUPPORTED FREQUENCIES	STANDARD ORDER CODE / PACKAGE CONTAINS
TSF010 *****	N/A	TSF01000000 / Standard package



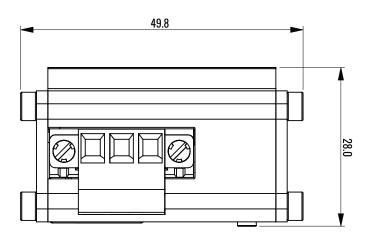
TSW010 SPATIAL MEASUREMENTS

MAIN MEASUREMENTS

W x H x D dimensions for TSF010:		
Device housing*:	113 x 28 x 50 mm	
Box:	140 x 32 x 55 mm	
*Housing measurements are presented without screws; for measurements of other device elements look to the sections below.		

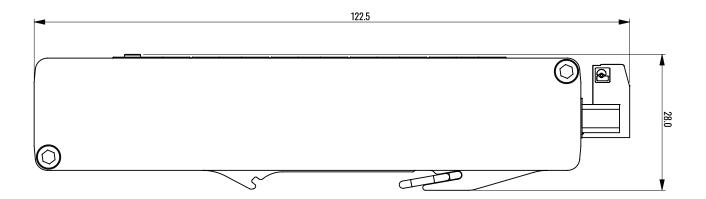
TOP VIEW

The figure below depicts the measurements of TSF010 and its components as seen from the top:



RIGHT VIEW

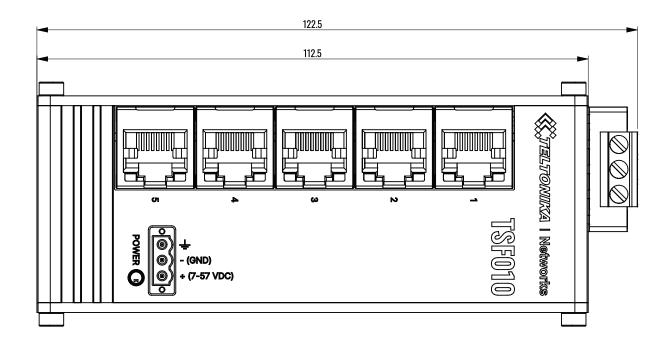
The figure below depicts the measurements of TSF010 and its components as seen from the right side:





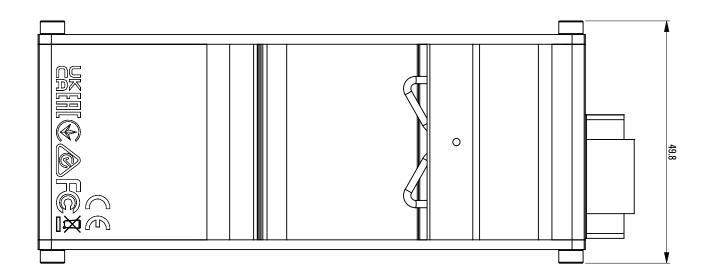
FRONT VIEW

The figure below depicts the measurements of TSF010 and its components as seen from the front panel side:



REAR VIEW

The figure below depicts the measurements of TSF010 and its components as seen from the back panel side:





MOUNTING SPACE REQUIREMENTS

The figure below depicts an approximation of the device's dimensions when cables are attached:

